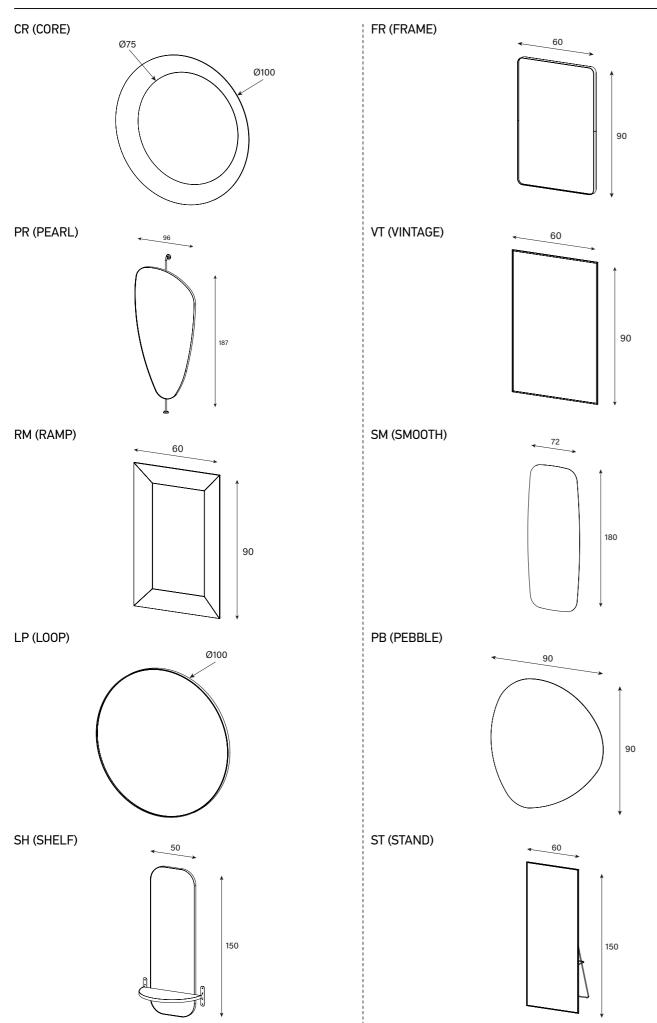

MIRRORS



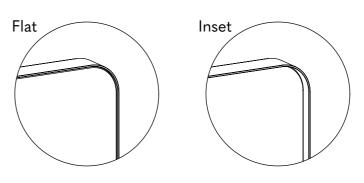
Mirrors **CODE SAMPLE**



1) Model:

CR	*FR	*PR	VT	RM
(Core)	(Frame)	(Pearl)	(Vintage)	(Ramp)
SM	*LP	PB	*SH	ST
(Smooth)	(Loop)	(Pebble)	(Shelf)	(Stand)

- For flat and inset mirror positions, "F" or "I" phrase should be added to the end of the model code. For example; "FRF" (Frame model with flat placement).



- * Applicable mirror models.
- 2) Dimensions in cm (Ask & Confirm possibility of production)
- 3) Mirror color: "Category (E)"

BR SM PL (Bronze) (Smoked) (Plain)

- 4) Frame color (If any):
- Metal colors metal framed models. "Category (B⁺)"
- Ceramic decors for Core model. "Category (C, C⁺)"